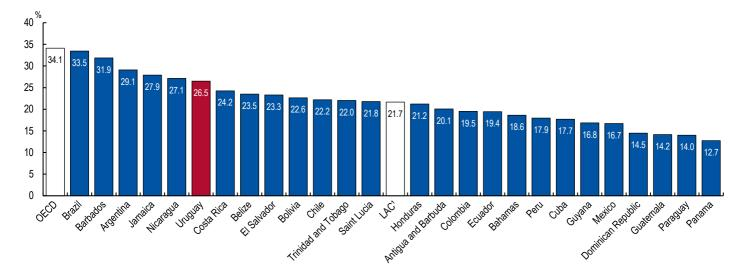


Revenue Statistics in Latin America and the Caribbean 2023 - Uruguay

Tax-to-GDP ratio

Tax-to-GDP ratio compared to other Latin American and Caribbean (LAC) countries and regional averages, 2021

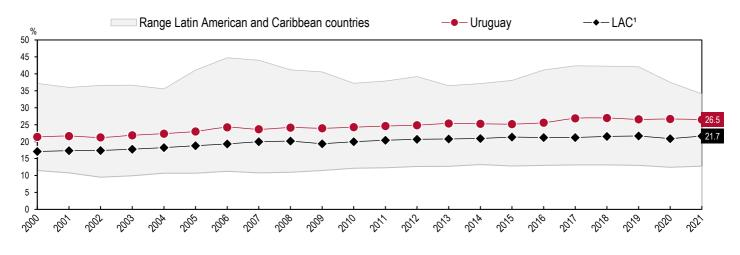
Uruguay's tax-to-GDP ratio in 2021 (26.5%) was above the LAC average (21.7%)¹ in this year's Revenue Statistics in Latin America and the Caribbean publication by 4.9 percentage points and below the OECD average (34.1%).



1. Represents the unweighted average of 25 Latin American and Caribbean countries included in this publication and excludes Cuba and Venezuela due to data issues.

Tax-to-GDP ratio over time

The tax-to-GDP ratio in Uruguay decreased by 0.2 percentage points from 26.7% in 2020 to 26.5% in 2021. In comparison, the LAC average increased by 0.8 percentage points between 2020 and 2021 to 21.7%. Over a longer time period, the LAC average has increased by 4.6 percentage points, from 17.1% in 2000 to 21.7% in 2021, whereas the tax-to-GDP ratio in Uruguay has increased by 5.1 percentage points, from 21.4% to 26.5%. Since 2000, the highest tax-to-GDP ratio in Uruguay was 27.0% in 2018, and the lowest was 21.2% in 2002.



 1. Represents the unweighted average of 25 Latin American and Caribbean countries included in this publication and excludes Cuba and Venezuela due to data issues.

 In the OECD classification the term "taxes" is confined to compulsory unrequited payments to general government. Taxes are unrequited in the sense that benefits provided by government to taxpayers are not normally in proportion to their payments.

 http://www.oecd.org/tax/tax-policy/oecd-classification-taxes-interpretative-guide.pdf

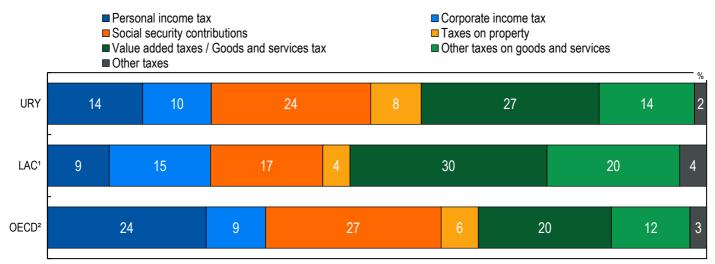




Tax structures

Tax structure compared to the regional averages

Tax structure refers to the share of each tax revenue category in total tax revenues. The highest share of tax revenues in Uruguay in 2021 was derived from value added taxes / goods and services tax (27.0%). The second-highest share of tax revenues in 2021 was derived from social security contributions (24.2%).



1. Represents the unweighted average of 25 LAC countries included in this publication and excludes Cuba and Venezuela due to data issues. Ecuador is excluded from the LAC average for CIT and PIT revenue as a sufficient breakdown is not available.

2. Data for 2020 are used for the OECD average as the 2021 data are not available.

Summary of the tax structure in Uruguay	Tax revenues in national currency			Tax structure in Uruguay		
	Uruguayan Peso, Millions			% in GDP		
	2020	2021	Δ	2020	2021	Δ
Taxes on income, profits and capital gains ¹	159 783	178 797	+ 19 014	7.1	6.9	- 0.2
of which						
Personal income, profits and gains	91 819	98 825	+ 7 006	4.1	3.8	- 0.3
Corporate income, profits and gains	61 487	71 500	+ 10 013	2.7	2.8	+ 0.1
Social security contributions	150 185	165 500	+ 15 316	6.7	6.4	- 0.3
Taxes on property	46 785	52 599	+ 5 814	2.1	2.0	- 0.1
Taxes on goods and services	239 924	283 954	+ 44 030	10.7	11.0	+ 0.3
of which						
Value added taxes / Goods and services tax	157 644	184 834	+ 27 191	7.0	7.2	+ 0.2
Taxes on specific goods and services	69 604	84 466	+ 14 862	3.1	3.3	+ 0.2
of which						
Excises	44 2 1 2	51 646	+ 7 434	2.0	2.0	0.0
Customs and import duties	23 099	29 923	+ 6 824	1.0	1.2	+ 0.2
Other taxes ²	3 655	4 078	+ 423	0.2	0.2	0.0
TOTAL	600 332	684 929	+ 84 597	26.7	26.5	- 0.2

1. The revenue from taxes on income, profits and gains may not add up to the sum of revenue from personal income tax and corporate income tax due to revenue that could not be allocated to these categories. 2. In this country note, "other taxes" is calculated as total tax minus taxes on income, profits and capital gains, social security contributions, taxes on property and taxes on goods and services. It includes taxes on payroll and workforce, and other taxes (as defined in the OECD Interpretative Guide).

Tax revenue includes net receipts for all levels of government; figures in the chart and table may not sum to the total due to rounding.











For further information, please see oe.cd/RevStatsLatam