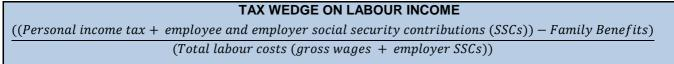


Taxing Wages - the United States

Tax on labour income

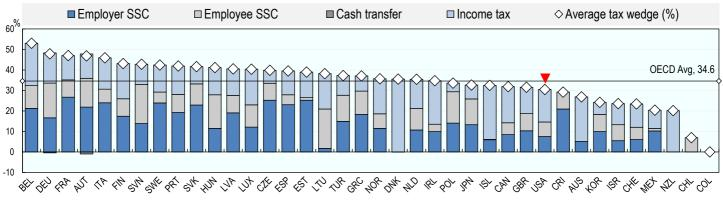
The tax wedge is a measure of the tax on labour income, which includes the tax paid by both the employee and the employer.



Single worker

The tax wedge for the average single worker in the United States increased by 2.2 percentage points from 28.3% in 2021 to 30.5% » in 2022. The OECD average tax wedge in 2022 was 34.6% (2021, 34.6%). In 2022, the United States had the 29th lowest tax wedge among the 38 OECD member countries, compared with 30th in 2021.

» In the United States, income tax and employer social security contributions combine to account for 77% of the total tax wedge, compared with 77% of the total OECD average tax wedge.

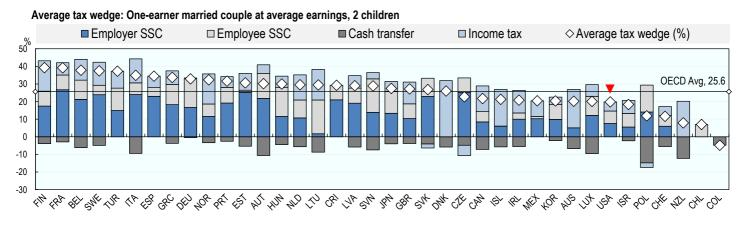


Average tax wedge: average single worker, no children

One-earner married couple with two children

The tax wedge for a worker with children may be lower than for a worker on the same income without children, since most OECD countries provide benefits to families with children through cash transfers and preferential tax provisions.

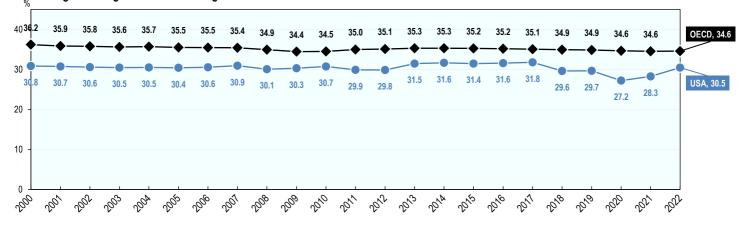
- The United States had the 32nd lowest tax wedge in the OECD for an average married worker with two children at 19.8% in 2022, which compares with the OECD average of 25.6%. The country occupied the 35th lowest position in 2021.
- Child related benefits and tax provisions tend to reduce the tax wedge for workers with children compared with the average single » worker. In the United States in 2022, this reduction (10.6 percentage points) was greater than the OECD average (8.9 percentage points).





Tax wedge trends between 2000 and 2022

- In the United States, the tax wedge for the average single worker decreased by 0.3 percentage points from 30.8% to 30.5% between 2000 and 2022. During the same period, the average tax wedge across the OECD decreased by 1.6 percentage points from 36.2% to 34.6%.
- Between 2009 and 2022, the tax wedge for the average single worker increased by 0.2 percentage points in the United States. » During this same period, the tax wedge for the average single worker across the OECD increased slowly to 35.3% in 2013 and 2014 before decreasing back to 34.6% in 2022.



Average tax wedge over time for a single worker

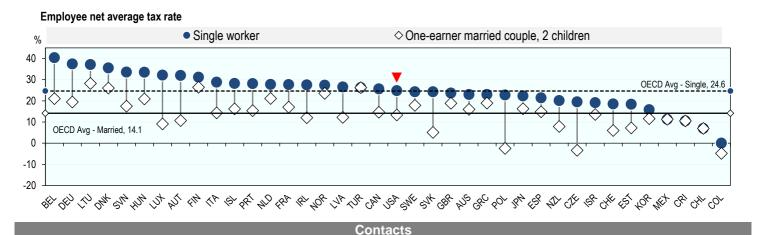
Employee tax on labour income

The employee net average tax rate is a measure of the net tax on labour income paid directly by the employee.



In the United States, the average single worker faced a net average tax rate of 24.8% in 2022, compared with the OECD average of 24.6%. In other words, in the United States the take-home pay of an average single worker, after tax and benefits, was 75.2% of their gross wage, compared with the OECD average of 75.4%.

Taking into account child related benefits and tax provisions, the employee net average tax rate for an average married worker with two children in the United States was 13.3% in 2022, which is the 23rd lowest in the OECD, and compares with 14.1% for the OECD average. This means that an average married worker with two children in the United States had a take-home pay, after tax and family benefits, of 86.7% of their gross wage, compared to 85.9% for the OECD average.



Kurt Van Dender

Centre for Tax Policy and Administrati Acting Head, Tax Policy and Statistics Kurt.VanDender@oecd.org

Alexander Pick

Centre for Tax Policy and Administration Acting Head, Tax Data & Statistical Analysis Unit Alexander.Pick@oecd.org

Leonie Cedano

Centre for Tax Policy and Administration Statistician/Junior Analyst Leonie.Cedano@oecd.org